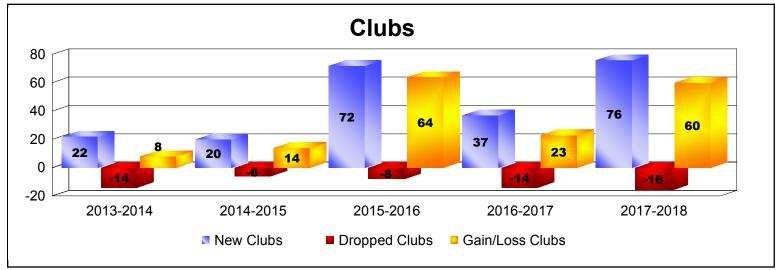
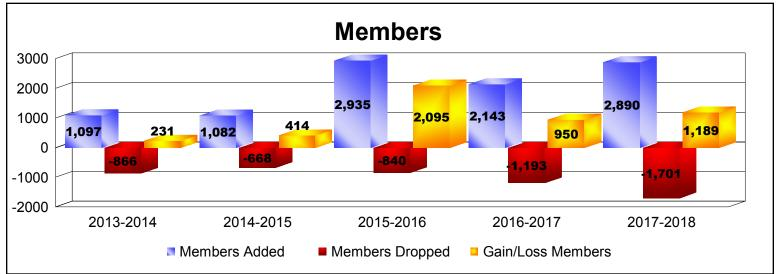
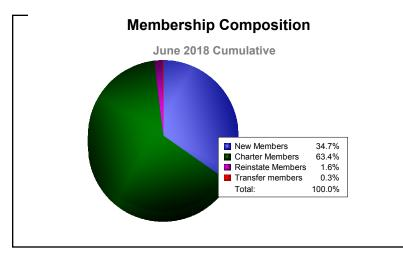
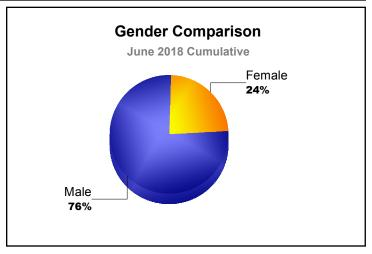
District 325B2 As of June 2018 Cumulative

Year	New Clubs	Dropped Clubs	Gain/ Loss Clubs	New Members	Charter Members	Reinstate Members	Transfer Members	Total Member Added	Total Members Dropped	Gain/ Loss Members
2013-2014	22	-14	8	458	611	26	2	1097	-866	231
2014-2015	20	-6	14	594	459	24	5	1082	-668	414
2015-2016	72	-8	64	946	1963	20	6	2935	-840	2095
2016-2017	37	-14	23	1161	941	35	6	2143	-1193	950
2017-2018	76	-16	60	1003	1831	46	10	2890	-1701	1189
Average	45	-12	34	832	1161	30	6	2029	-1054	976









MBR0065 Page 1 of 1 8/27/2018 9:24:59AM